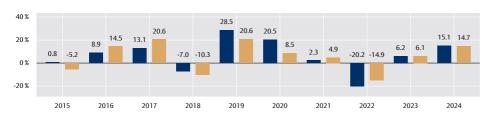
#### INVESTMENT STRATEGY

Flossbach von Storch - Global Emerging Markets Equities is a globally diversified equity fund with an active investment approach. Its investment focus is on high-growth, quality companies from emerging markets as well as first-class companies from industrialised nations that generate a significant portion of their sales in emerging markets. Decisive factors in the selection of individual securities are the sustainability of the business model, competitive advantages, the quality of the management, as well as high sales visibility and profit margin stability. In addition, factors such as the institutional framework conditions, monetary and fiscal policy, inflation rates and currency development of the respective country flow into the evaluation process. The goal is to generate sustainable positive returns. In principle, there are no restrictions on the size of the companies. Sufficient liquidity is a prerequisite. Other in-house valuation models include ESG questions, engagement, and voting. In addition, exclusion criteria defined within the framework of the Sub-Fund's investment policy are taken into account. The Sub-Fund is actively managed. The portfolio is composed by the fund manager exclusively in accordance with the criteria defined in the investment policy, reviewed regularly and adjusted if necessary. The performance of the Sub-Fund is compared using the MSCI Emerging Markets Daily Net Total Return Index as a benchmark. The Investment Manager is not linked to the Index at any time when making investment decisions and the portfolio composition. Therefore, the performance of the Sub-Fund may differ significantly from the benchmark shown. The Sub-Fund is categorized as an Article 8 product under the Disclosure Regulation (EU) 2019/2088 (SFDR). For detailed information on the objectives and investment policy, please refer to the most recent sales prospectus and the Key Information Document (PRIIP-KID).

## **ANNUAL PERFORMANCE IN EUR (IN %)**



Share class Reference index: MSCI Emerging Markets Daily Net TR EUR

## PERFORMANCE IN EUR SINCE 31 MARCH 2014



## **ACCUMULATED PERFORMANCE IN EUR (GROSS, IN %)**

	1 month	2025 YTD*	2025 YTQ*	1 year	3 years	5 years	10 years	since inception 31.03.14
Share class	-1.8 %	-4.1 %	-2.3 %	+4.4%	+6.7 %	+29.6%	+53.4%	+84.2 %
Reference index	-3.7 %	-5.0 %	-1.3%	+2.6 %	+3.9 %	+31.1%	+33.4%	+77.5 %

## ANNUALISED PERFORMANCE IN EUR (GROSS, IN %)

	1 year	3 years	5 years	10 years
Share class	+4.4%	+2.2%	+5.3 %	+4.4%
Reference index	+2.6%	+1.3 %	+5.6 %	+2.9 %

Source: Depositary and Flossbach von Storch, status: 30.04.25

# **EXPLANATORY NOTES REGARDING PERFORMANCE**

Past performance is no indication of current or future performance. The performance data do not take into account the commissions and costs incurred in the issue and redemption of units, which may reduce the performance. Exemplary model calculation assuming a front-end load of 5%: an investor wishes to purchase units for 1,000 EUR (or CHF). With a maximum front-end load of 5%, he must pay a one-time fee of EUR 50 (or CHF) on purchase. Custody account costs may also be incurred. Please refer to the cost details presented in this document to determine the maximum front-end load for the unit class of the subfund. Where performance is compared to a benchmark, such a comparison is provided for informatic approach to the cost of the subfund to the s information purposes only and does not imply any obligation on the part of the fund manager to achieve the level of the benchmark or replicate its performance.

## **CATEGORY: EQUITIES** Data as per 30 April 2025

## CH LI ADVERTISEMENT | Page 1 of 4

#### **FUND DETAILS**

WKN	A1XBPF
ISIN	LU1012015118
Valor number	23383774
Domicile	Luxembourg
SEDB Catogory	Article 8
Share class	R
Fund currency	FUR
Launch date	31 March 2014
Financial year end	30 September
Income utilisation	Distribution
Authorised for distribution	AT, CH, DE, LI, LU
Fund type	UCITS / FCP
Fund assets	179.04 million EUR
Redemption price	169.75 EUR
Minimum initial investment	none
Minimum subsequent investment	none
Costs <sup>1</sup>	
Ongoing charges	1.69 % p.a.
which includes a management fee of	1.47 % p.a.
Transaction costs	0.06 % p.a.
Performance fee	none
Redemption fee	0.00%
Exchange commission (based on the unit value of the the benefit of the relevant D	
••••••	· <b>··</b> ······

## Management company

Flossbach von Storch Invest S.A. 2, rue Jean Monnet

2180 Luxembourg, Luxembourg

www.fvsinvest.lu

Subscription fee

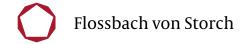
# Depositary

BNP PARIBAS, Succursale de Luxembourg 60, avenue J.F. Kennedy, L-1855 Luxembourg, Luxembourg

up to 5.00 %

<sup>1</sup> In addition to the management fee, the fund is charged further costs such as transfer agent fees, transaction costs, and various other charges. Further information about ongoing and one-off costs can be found in the key information document (PRIIP-KID), the sales prospectus, and the most recent annual report.

YTD: Most recent month-end performance since the beginning of the year YTQ: Performance since the beginning of the year to the end of the most recent quarter



## TOP 10 HOLDINGS (IN %)

1.	HDFC BANK	8.08%
2.	TAIWAN SEMICONDUCTOR ADR	7.91 %
3.	MERCADOLIBRE	7.00%
4.	TENCENT HOLDINGS	6.19%
5.	NU HOLDINGS	4.87 %
6.	BANK CENTRAL ASIA	4.49%
7.	KOTAK MAHINDRA BANK	4.30%
8.	TATA CONSULTANCY SERVICES	4.22%
9.	AIA GROUP	3.86%
10.	VISA - CLASS A	3.19%
Tota	I	54.11%

Source: Depositary and Flossbach von Storch,

status: 30.04.25

The portfolio currently contains 36 securities.

.....

## TOP SECTORS (IN %)

1.	Financials	38.22 %
2.	Information Technology	18.38%
3.	Consumer Discretionary	17.41%
4.	Consumer Staples	11.30%
5.	Communication Services	7.42 %
6.	Health Care	3.35 %
7.	Industrials	2.75%
8.	Materials	1.17%
	•	

Source: Depositary and Flossbach von Storch,

status: 30.04.25

## **MORE FUNDS DATA**

Cash	4.02 %
Source: Depositary and Flossbach von Storch, status: 30.04.25	

## TOP 10 COUNTRIES (IN %)

_		
1.	India	25.38%
2.	China	17.76%
3.	Brazil	8.66%
4.	Uruguay	8.47 %
5.	Taiwan	8.26%
6.	Hong Kong	6.51 %
7.	USA	5.62 %
8.	Indonesia	4.68 %
9.	Mexico	4.30 %
10.	Poland	2.74%

Source: Depositary and Flossbach von Storch,

status: 30.04.25

## MONTHLY COMMENTARY

Emerging market equities declined in April, but once again underperformed equities from industrialised countries. US President Donald Trump's announcement that he would impose reciprocal tariffs on many countries initially sent many equity markets and the US dollar into a tailspin. However, his subsequent piecemeal backtracking' triggered a recovery phase. As tariffs on Chinese imports were increased and China responded with counter-tariffs, Chinese equities were among the biggest losers in April. The Mexican market, conversely, recovered significantly and posted noticeable gains. Among the biggest winners in the portfolio last month were shares in Latin American e-commerce and fintech provider Mercadolibre. Although the shares were still affected by the weakness of US technology stocks at the beginning of the month, it gradually became clear that the US government's tariff policy would only partially affect business operations in Brazil and Mexico. As a result, the share price recovered strongly. The shares of Latin American digital bank Nu Holdings also rose significantly, recouping most of the losses from previous weeks. The shares of Polish supermarket operator Dino Polska also performed well. Consumers seem to be somewhat more optimistic again and competition has eased slightly. In addition, Poland is in a good macroeconomic position. On the losing side, however, were shares in Chinese ecommerce provider for local services Meituan. The news that JD has entered the food delivery market had a negative impact here. High subsidies from competitors in this area are likely to weigh on margins. Shares in Chinese internet company Tencent also declined. This is mainly due to the overall weak performance of Chinese equities in recent weeks. Shares in fast food chain Yum China also fell. The company reported weaker than expected quarterly figures. Good cost control was offset by continued weak sales growth.

CATEGORY: EQUITIES
Data as per 30 April 2025

CH LI ADVERTISEMENT | Page 2 of 4

#### **FUND MANAGEMENT**



Michael Altintzoglou Fund manager at Flossbach von Storch since 2014.



Michael Illig Deputy fund manager at Flossbach von Storch since 2016.



Ludwig Palm

Deputy fund manager
at Flossbach von
Storch since 2012.

## AWARDS

# $Morning star\ Rating ^{\text{\tiny TM}}\ over all ^*:$



\* Morningstar Rating™ overall: © (2025) Morningstar Inc. All rights reserved. The information contained herein: (1) is protected by copyright for Morningstar and / or its content providers; (2) may not be copied or distributed, and (3) is not guaranteed with regard to its accuracy, completeness, or timeliness. Neither Morningstar nor its content providers are liable for any damages or losses that may result from the use of this information. Ratings refer to the previous month.

For more information on Morningstar's ratings, please visit:

http://www.morningstar.co.uk/uk/help/Methodology.aspx

status: 31.03.25



#### **OPPORTUNITIES**

- + These funds aim to exploit growth opportunities on global equity markets.
- + Investing in assets denominated in a foreign currency can have a positive impact on unit values as a result of exchange rate movements.
- + Derivatives can be used to increase potential yields.

#### RISKS

- Equity markets and thus also unit values can experience severe fluctuations in response to market developments. The result can be a fall in the trading price. ESG criteria can restrict the selection of target investments in terms of category and number, sometimes considerably.
- Investing in assets denominated in a foreign currency can have a negative impact on unit values as a result of exchange rate movements.
- Where used, derivatives can have a greater negative impact on the fund value than would be the case if the assets were acquired directly. This can affect the fund's risk profile and volatility (tendency for the price to fluctuate).
- Investments in emerging markets in addition to the specific risks of the asset class itself are particularly exposed to liquidity risk and general market risk.
- In emerging markets the legal and regulatory environment as well as accounting, auditing and reporting standards may also vary considerably from the levels and standards that are otherwise common internationally.
- Higher custody risk.
- There is a risk from the possible investment in Chinese A-Shares, including possible additional clearing and settlement risks, as well as legal, operational, and risks in the form of limitations to investment opportunities.

Please read the Prospectus and particularly the RISK WARNINGS section and the specific annex of the subfund to understand the risks and benefits of this product.

CATEGORY: EQUITIES
Data as per 30 April 2025

CH LI ADVERTISEMENT | Page 3 of 4

#### **INVESTOR PROFILE**

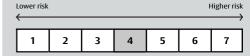
## **SPECULATIVE:**

The fund is appropriate for speculative investors. Due to the composition of the net sub-fund assets, there is a very high degree of risk but also a very high degree of profit potential. The risks may consist in particular of currency risk, credit risk and price risk, as well as market interest rate risks.

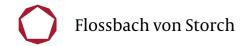
## **INVESTMENT HORIZON:**

Long-term: over 5 years

#### RISK INDICATOR



The risk indicator assumes you keep the product for 5 years. The actual risk can vary significantly if you cash in at an early stage and you may get back less. The summary risk indicator is a guide to the level of risk of this product compared to other products. It shows how likely it is that the product will lose money because of movements in the markets or because we are not able to pay you. We have classified this product as 4 out of 7, which is a medium risk class. This rates the potential losses from future performance at a medium level, and poor market conditions could impact our capacity to pay you.



#### **LEGAL NOTICE**

One of the purposes of this document is to serve as advertising material.

This publication does not constitute an offer to sell, purchase or subscribe to securities or other assets. The information and estimates contained herein do not constitute investment, legal and/or tax advice or any other form of recommendation. In particular, this information is not a replacement for suitable investor and product-related advice and, if required, advice from legal and/or tax advisers. Detailed information about the fund(s) can be found in the sales prospectus as well as in the articles of association, management regulations or contract conditions, in conjunction with the latest respective audited annual report and semi-annual report, if the latter is published later than the most recent annual report. These documents form the sole binding basis for any purchase. The said documents and the Key Information Document (PRIIP-KID) are available free of charge in English and German (and, as required, further languages) from the respective management company or the custodian/depositary or from agents in those countries where the funds have been admitted for distribution. You can view the aforementioned documents at any time via https://www.fvsinvest.lu/. For the summary of investor rights with additional information regarding legal disputes, please refer to the website https://www.fvsinvest.lu/investor-rights. The management company may make any country-specific adjustments to the distribution authorisation, including the revocation of distribution regarding its investment funds.

The information contained and opinions expressed in this publication reflect the views of Flossbach von Storch at the time of publication and are subject to change without prior notice. Forward-looking statements reflect the judgement and future expectations of Flossbach von Storch. Actual performance and results may, however, differ materially from such expectations. All information has been compiled with care. However, no guarantee is given as to the accuracy and completeness of information and no liability is accepted. The value of any investment can fall as well as rise and you may not get back the amount you invested. In connection with the brokerage of fund units/shares, Flossbach von Storch and/or its distribution partners may receive reimbursements from costs charged to the fund by the management company in accordance with the relevant sales prospectus. The tax treatment of the investment depends on the investor's personal circumstances and may be subject to change. For more information please consult your professional tax adviser.

The units/shares issued by this fund may only be offered for purchase or sold in jurisdictions in which such offer or sale is permitted. Accordingly, the units/shares of this fund must not be offered for purchase or sold neither within the USA nor to or for the account of US citizens or US persons domiciled in the USA. Additionally, the units/shares issued by this fund must not be offered for purchase or sold to "US-Persons" and/ or entities, which are owned by one or more "US-Persons" based on the definitions set out in the "Foreign Account Tax Compliance Act (FATCA)". This document and the information contained herein must not be distributed in the USA. The distribution and publication of this document as well as the offer or sale of the fund's units/shares may also be subject to restrictions in other jurisdictions.

The latest net asset value (NAV) of the fund can be obtained from the management company's website.

Past performance is not a reliable indicator of future performance.

The document issued in German is legally binding. This English translation is only for the purpose of convenience.

A comprehensive glossary of topics and terms (in German) can also be found at http://www.flossbachvonstorch.com/glossar/.

© 2025 Flossbach von Storch. All rights reserved.

**CATEGORY: EQUITIES** Data as per 30 April 2025

CH LI ADVERTISEMENT | Page 4 of 4

## **CONTACTS FOR INVESTORS**

## Sales and information agent in Germany

Flossbach von Storch SE Ottoplatz 1, 50679 Cologne

Germany

Phone: +49. 221. 33 88-290 E-Mail: info@fvs.com

Web: www.flossbachvonstorch.de

# Sales and information agent in Austria

Flossbach von Storch SE Zweigniederlassung Österreich (Austrian Branch) Schottenring 2-6, 1010 Vienna Austria

Phone: +43. 1. 253 70 18-0 E-Mail: info@fvs.com

Web: www.flossbachvonstorch.at

## Paying agent in Austria

Erste Bank der oesterreichischen Sparkassen AG Am Belvedere 1, 1100 Vienna

Austria

#### **Contact in Switzerland**

Flossbach von Storch Invest S.A., Vertretung Zürich Fraumünsterstrasse 21, 8001 Zurich

Switzerland

Phone: +41, 44, 21 73-700 E-Mail: info.ch@fvsag.com Web: www.flossbachvonstorch.ch

# Representative in Switzerland

FIRST INDEPENDENT FUND SERVICES AG Feldeggstrasse 12, 8008 Zurich Switzerland

Phone: +41. 44. 20 61-640 E-Mail: info@fifs.ch

# Paying agent in Switzerland

Banque Cantonale de Genève Quai de L'Île 17, 1204 Geneva

Switzerland

# Paying agent in Liechtenstein

VP Bank AG

Aeulestrasse 6, 9490 Vaduz Liechtenstein