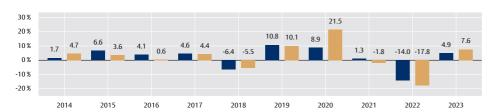
INVESTMENT STRATEGY

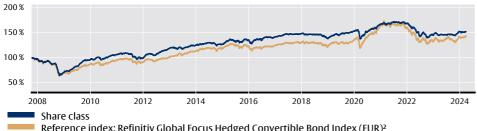
The Flossbach von Storch - Global Convertible Bond represents a defensive alternative to pure equity investments. The convex profile of convertible bonds enables investors to profit from rising prices on the equity market while at the same time limiting price risks. Security selection is based on a fundamental analysis process using in-house valuation models. If no convertible bond is available for an underlying security that appears attractive, or if its structure does not match the desired profile, the fund management can combine bond and call option to present a similarly attractive structure. Other inhouse valuation models include ESG questions, engagement, and voting. In addition, exclusion criteria defined as part of the Sub-Fund's investment policy are taken into account. Foreign currency risks are currently largely hedged. The fund invests globally in convertible bonds. The Sub-Fund is actively managed. The portfolio is composed by the fund manager exclusively in accordance with the criteria defined in the investment policy, reviewed regularly and adjusted if necessary. The performance of the Sub-Fund is compared using the UBS Thomson Reuters Global Focus Hedged Convertible Bond Index as a benchmark. The investment manager is not linked to the Index at any time when making investment decision and the portfolio composition. Therefore, the performance of the Sub-Fund may differ significantly from the reported benchmark. The Sub-Fund is classified as an Article 8 product under the Disclosure Regulation (EU) 2019/2088 (SFDR). For detailed information on the objectives and investment policy, please refer to the most recent sales prospectus and the Key Information Document (PRIIP-KID).

ANNUAL PERFORMANCE IN EUR (IN %)



Reference index: Refinitiv Global Focus Hedged Convertible Bond Index (EUR)

PERFORMANCE IN EUR SINCE 12 OCTOBER 2007



Reference index: Refinitiv Global Focus Hedged Convertible Bond Index (EUR)2

ACCUMULATED PERFORMANCE IN EUR (GROSS, IN %)

| | 1 month | 2024 YTD | 1 year | 3 years | 5 years | 10 years | since inception 12.10.07 |
|------------------------------|---------|----------|---------|---------|---------|----------|--------------------------------|
| Share class | +0.70 % | -0.15 % | +4.57 % | -8.55% | +5.35% | +19.75% | +52.14% |
| Reference index ² | +1.72 % | +0.76% | +6.02 % | -13.12% | +10.56% | +21.78% | +43.14% |

ANNUALISED PERFORMANCE IN EUR (GROSS, IN %)

| | 1 year | 3 years | 5 years | 10 years |
|------------------------------|---------|---------|---------|----------|
| Share class | +4.57 % | -2.93 % | +1.05% | +1.82 % |
| Reference index ² | +6.02 % | -4.58% | +2.03 % | +1.99 % |

Source: Depositary and SIX Financial Information, status: 31.03.24

EXPLANATORY NOTES REGARDING PERFORMANCE

Past performance is no indication of current or future performance. The performance data do not take into account the commissions and costs incurred in the issue and redemption of units, which may reduce the performance. Exemplary model calculation assuming a front-end load of 5%: an investor wishes to purchase units for 1,000 EUR (or CHF). With a maximum front-end load of 5%, he must pay a one-time fee of EUR 50 (or CHF) on purchase. Custody account costs may also be incurred. Please refer to the cost details presented in this document to determine the maximum front-end load for the unit class of the subfund. Where performance is compared to a benchmark, such a comparison is provided for information purposes only and does not imply any obligation on the part of the fund manager to achieve the level of the benchmark or replicate its performance.

CATEGORY: BONDS AND CONVERTIBLES

Data as per 31 March 2024

CH LI ADVERTISEMENT | Page 1 of 4

FUND DETAILS

| WKN | A0M1D4 |
|-----------------------------------------------------------------------------------------|----------------------------|
| ISIN | LU0320533861 |
| Valor number | 3399251 |
| Domicile | Luxembourg |
| SFDR Classification | Article 8 |
| Share class | I |
| Fund currency | EUR |
| Launch date | 12 October 2007 |
| Financial year end | 30 September |
| Income utilisation | Distribution |
| Authorised for distribution | AT, CH, DE, ES, IT, LI, LU |
| Fund type | UCITS / FCP |
| Fund assets ² | 299.50 million EUR |
| Redemption price | 165.42 EUR |
| Minimum initial investment | EUR 1,000,000.00 |
| Minimum subsequent investment | none |
| Costs ¹ | |
| Ongoing charges | 0.79% |
| which includes a management fee of | 0.68 % p.a. |
| Performance fee | none |
| Redemption fee | 0.00% |
| | |
| Exchange commission (based on the unit value of th the benefit of the relevant Di | |

Flossbach von Storch Invest S.A. 2. rue lean Monnet 2180 Luxembourg, Luxembourg www.fvsinvest.lu

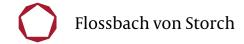
Depositary

DZ PRIVATBANK S.A.

4, rue Thomas Edison, 1445 Strassen, Luxembourg

¹ In addition to the management fee, the fund is charged further costs such as transfer agent fees, transaction costs, and various other charges. Further information about ongoing and one-off costs can be found in the key information document (PRIIP-KID), the sales prospectus, and the most recent annual report

² Until 31.12.2017 the Refinitiv Global Convertible Hedged (IG) served



TOP 10 HOLDINGS (IN %)*

| 1. | 0,625% TAG IMMOBILIEN | 3.61% |
|-------|-------------------------|---------|
| 2. | 0,000% REDCARE PHARMACY | 3.53 % |
| 3. | 0,400% LEG IMMOBILIEN | 3.47 % |
| 4. | 2,000% BECHTLE | 3.12 % |
| 5. | 2,625% WENDEL | 3.05 % |
| 6. | 2,250% RAG-STIFTUNG | 2.77 % |
| 7. | 0,000% QIAGEN | 2.57 % |
| 8. | 0,000% DIASORIN | 2.52 % |
| 9. | 0,050% MTU AERO ENGINES | 2.46 % |
| 10. | 0,500% CELLNEX TELECOM | 2.43 % |
| Total | | 29.53 % |

Source: Depositary and Flossbach von Storch,

status: 31.03.24

TOP REGIONS (IN %)*

| 1. | Europe | 72.95 % |
|----|---------------|---------|
| 2. | North America | 20.27 % |
| 3. | Japan | 2.83 % |
| 4. | Latin America | 2.15 % |
| 5. | Middle East | 1.80% |

Source: Depositary and Flossbach von Storch,

status: 31.03.24

KEY FUND FIGURES*

| Average delta | 28.16% |
|---------------|------------|
| Average yield | 3.00 % |
| Duration | 3.32 years |

Source: Depositary and Flossbach von Storch, status: 31.03.24

The portfolio currently contains 92 securities.

MORE FUNDS DATA

| Cash | 7.47 % |
|----------------------------------------------|--------|
| Source: Depositary and Flossbach von Storch, | |
| status: 31.03.24 | |

.....

•••••

TOP 10 SECTORS (IN %)*

| 1. | Financials | 19.77 % |
|-----|------------------------|---------|
| 2. | Communication Services | 14.33 % |
| 3. | Consumer Discretionary | 13.48 % |
| 4. | Health Care | 10.91% |
| 5. | Industrials | 10.44% |
| 6. | Consumer Staples | 9.23 % |
| 7. | Real Estate | 9.20% |
| 8. | Information Technology | 6.84% |
| 9. | Materials | 4.42 % |
| 10. | Utilities | 1.39% |

Source: Depositary and Flossbach von Storch, status: 31.03.24

*refer to convertibles

MONTHLY COMMENTARY

Following the rise in yields in the first two months of the year, the global bond markets stabilised in March. The still resilient economic data was expected to be correspondingly robust by market participants and therefore no longer caused yields to rise further for the time being. Simultaneously, the US Federal Reserve (Fed) and the European Central Bank (ECB) essentially maintained their positions at their meetings in March. The Fed's official quarterly forecasts still envisage three interest-rate cuts (75 basis points, bps) this year, despite an upward revision of growth expectations. At the ECB, President Christine Lagarde and other speakers repeated the signals for a first interest-rate cut in June. Conversely, the Swiss central bank, SNB, caused a surprise by reducing its key interest rate earlier than expected (by 25 bps to 1.50%) – while on the other side of the world, as expected the Japanese central bank, BoJ, ended its negative interest-rate policy, which had been in place since 2016. Against this backdrop, yields on German Bunds fell slightly and US Treasuries changed little compared to the previous month. Risk premiums for corporate bonds fell further across the board from already low levels, which is why we believe their attractiveness as an investment in the current environment has continued to decline. Against the backdrop of unbroken resilient economic data, particularly in the USA, the equity markets also gained (yield including dividends, in US dollars: US Nasdaq 100 technology index: +1.23%; US S&P 500 equity index: +3.22%; EuroStoxx 50 +4.38%, each calculated in euros). Convertible bonds – as measured by the Refinitiv Global Focus Index (Euro hedged) – were able to participate in the positive share-price performance. The index gained 1.69% in March. The Fund's unit price rose somewhat less significantly in the same period due to its more defensive orientation. The equity sensitivity at Fund level (including cash, call options and bonds) was slightly higher at 28% at the end of March.

CATEGORY: BONDS AND CONVERTIBLES

Data as per 31 March 2024

CH LI ADVERTISEMENT | Page 2 of 4

FUND MANAGEMENT



Patryk Jessen
Fund manager
at Flossbach von
Storch since 2017.

Team Fixed Income

Deputy and operational collaboration is conducted through our Fixed Income Team, which consists of seven people.

.....

AWARDS

Morningstar Rating™ overall*:



Morningstar Rating™ overall: © (2024)
Morningstar Inc. All rights reserved. The
information contained herein: (1) is protected by
copyright for Morningstar and / or its content
providers; (2) may not be copied or distributed,
and (3) is not guaranteed with regard to its
accuracy, completeness, or timeliness. Neither
Morningstar nor its content providers are liable
for any damages or losses that may result from
the use of this information. Ratings refer to the
previous month.

For more information on Morningstar's ratings, please visit:

http://www.morningstar.co.uk/uk/help/Methodology.aspx

status: 29.02.24



OPPORTUNITIES

- + Investing in funds can deliver an attractive result at a lower level of risk compared to a direct investment in equities.
- + Income can be generated from regular interest payments.
- + Convertible bonds can increase in value when equity markets rise.
- + Derivatives can be used to increase potential yields.
- + Investing in assets denominated in a foreign currency can have a positive impact on unit values as a result of exchange rate movements.

RISKS

- Investing in convertible bonds may entail price risks, especially in the case of rising interest rates on the capital markets.
- Convertible bonds can decline in value when equity markets fall.
- Country, credit and issuer liquidity risk. Also potential exchange rate risks. If securities are illiquid (i.e. thinly traded), there is a risk that it may either not be possible to sell the assets at all or only by accepting a significant discount on the sale price. ESG criteria can restrict the selection of target investments in terms of category and number, sometimes considerably.
- Where used, derivatives can have a greater negative impact on the fund value than would be the case if the assets were acquired directly. This can affect the fund's risk profile and volatility (tendency for the price to fluctuate).
- The straight concentration on special markets can have a negative impact because of the dependent performance of these selected markets.
- Investing in assets denominated in a foreign currency can have a negative impact on unit values as a result of exchange rate movements.

Please read the Prospectus and particularly the RISK WARNINGS section and the specific annex of the subfund to understand the risks and benefits of this product.

CATEGORY: BONDS AND CONVERTIBLES

Data as per 31 March 2024

CH LI ADVERTISEMENT | Page 3 of 4

INVESTOR PROFILE


GROWTH-ORIENTED:

The fund is appropriate for growth-oriented investors. Due to the composition of the net subfund assets, there is a high degree of risk but also a high degree of profit potential. The risks may consist in particular of currency risk, credit risk and price risk, as well as market interest rate risks.

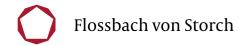
INVESTMENT HORIZON:

Long-term: over 5 years

RISK INDICATOR



The risk indicator assumes you keep the product for 5 years. The actual risk can vary significantly if you cash in at an early stage and you may get back less. The summary risk indicator is a guide to the level of risk of this product compared to other products. It shows how likely it is that the product will lose money because of movements in the markets or because we are not able to pay you. We have classified this product as 2 out of 7, which is a low risk class. This rates the potential losses from future performance at a low level, and poor market conditions are very unlikely to impact our capacity to pay you.



LEGAL NOTICE

One of the purposes of this document is to serve as advertising material.

This publication does not constitute an offer to sell, purchase or subscribe to securities or other assets. The information and estimates contained herein do not constitute investment, legal and/or tax advice or any other form of recommendation. In particular, this information is not a replacement for suitable investor and product-related advice and, if required, advice from legal and/or tax advisers. Detailed information about the fund(s) can be found in the sales prospectus as well as in the articles of association, management regulations or contract conditions, in conjunction with the latest respective audited annual report and semi-annual report, if the latter is published later than the most recent annual report. These documents form the sole binding basis for any purchase. The said documents and the Key Information Document (PRIIP-KID) are available free of charge in English and German (and, as required, further languages) from the respective management company or the custodian/depositary or from agents in those countries where the funds have been admitted for distribution. You can view the aforementioned documents at any time via https://www.fvsinvest.lu/. For the summary of investor rights with additional information regarding legal disputes, please refer to the website https://www.fvsinvest.lu/investor-rights. The management company may make any country-specific adjustments to the distribution authorisation, including the revocation of distribution regarding its investment funds.

The information contained and opinions expressed in this publication reflect the views of Flossbach von Storch at the time of publication and are subject to change without prior notice. Forward-looking statements reflect the judgement and future expectations of Flossbach von Storch. Actual performance and results may, however, differ materially from such expectations. All information has been compiled with care. However, no guarantee is given as to the accuracy and completeness of information and no liability is accepted. The value of any investment can fall as well as rise and you may not get back the amount you invested. In connection with the brokerage of fund units/shares, Flossbach von Storch and/or its distribution partners may receive reimbursements from costs charged to the fund by the management company in accordance with the relevant sales prospectus. The tax treatment of the investment depends on the investor's personal circumstances and may be subject to change. For more information please consult your professional tax adviser.

The units/shares issued by this fund may only be offered for purchase or sold in jurisdictions in which such offer or sale is permitted. Accordingly, the units/shares of this fund must not be offered for purchase or sold neither within the USA nor to or for the account of US citizens or US persons domiciled in the USA. Additionally, the units/shares issued by this fund must not be offered for purchase or sold to "US-Persons" and/ or entities, which are owned by one or more "US-Persons" based on the definitions set out in the "Foreign Account Tax Compliance Act (FATCA)". This document and the information contained herein must not be distributed in the USA. The distribution and publication of this document as well as the offer or sale of the fund's units/shares may also be subject to restrictions in other jurisdictions.

The latest net asset value (NAV) of the fund can be obtained from the management company's website.

Past performance is not a reliable indicator of future performance.

The document issued in German is legally binding. This English translation is only for the purpose of convenience.

A comprehensive glossary of topics and terms (in German) can also be found at http://www.flossbachvonstorch.com/glossar/.

© 2024 Flossbach von Storch. All rights reserved.

CATEGORY: BONDS AND CONVERTIBLES

Data as per 31 March 2024

CH LI ADVERTISEMENT | Page 4 of 4

CONTACTS FOR INVESTORS

Sales and information agent in Germany

Flossbach von Storch AG Ottoplatz 1, 50679 Cologne

Germany

Phone: +49.221.33.88-290 E-Mail: info@fvsag.com

Web: www.flossbachvonstorch.de

Paving agent in Austria

Erste Bank der oesterreichischen Sparkassen AG

("Erste Bank")

Am Belvedere 1, 1100 Vienna

Austria

Contact in Switzerland

Flossbach von Storch AG Fraumünsterstrasse 21, 8001 Zurich

Switzerland Phone: +41 44 217 37 00

E-Mail: info.ch@fvsag.com

Web: www.flossbachvonstorch.ch

Representative in Switzerland

IPConcept (Schweiz) AG Münsterhof 12, 8001 Zurich Switzerland

Phone: +41 44 224 32 00

E-Mail: fondsvertretung.ch@ipconcept.com

Fax: +41 44 224 32 28

Paying agent in Switzerland

DZ PRIVATBANK (Schweiz) AG Münsterhof 12, 8001 Zurich

Switzerland

Paying agent in Liechtenstein

VP Bank AG

Aeulestrasse 6, 9490 Vaduz

Liechtenstein