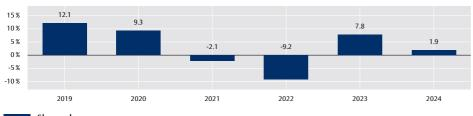
INVESTMENT STRATEGY

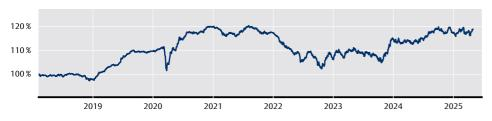
Flossbach von Storch - Bond Opportunities is a globally diversified bond fund with an active investment approach that focuses on corporate bonds, government bonds and covered bonds. The Fund flexibly exploits the opportunities of the entire bond market. In addition to bonds with an investment-grade quality, the fund management can also invest in bonds without a rating or in those that do not have investment-grade quality. Foreign currency risks are currently only entered into to a manageable extent. Securities selection is based on a fundamental research and analysis process. The fund manager relies on research tools developed in-house. The investment strategy includes in-house valuation models, ESG integration, engagement and voting. In addition, exclusion criteria defined as part of the Sub-Fund's investment policy are taken into account. The Sub-Fund is actively managed and not benchmarked against an index. The portfolio is composed by the fund manager exclusively in accordance with the criteria defined in the investment policy, reviewed regularly and adjusted if necessary. The Sub-Fund is (SFDR). For detailed information on the objectives and investment policy, please refer to the most recent sales prospectus and the Key Information Document (PRIIP-KID).

ANNUAL PERFORMANCE IN EUR (IN %)



Share class





ACCUMULATED AND ANNUALISED PERFORMANCE IN EUR (GROSS, IN %)

	1 month	2025 YTD*	2025 YTQ*	1 year	3 years	5 years	since inception 05.02.18
Accumulated	+0.7 %	+1.3 %	+0.6 %	+4.9 %	+8.6%	+6.9%	+18.7 %
Annualised				+4.9%	+2.8%	+1.4%	

Source: Depositary and Flossbach von Storch, status: 30.04.25

EXPLANATORY NOTES REGARDING PERFORMANCE

Past performance is no indication of current or future performance. The performance data do not take into account the commissions and costs incurred in the issue and redemption of units, which may reduce the performance. Exemplary model calculation assuming a front-end load of 5%: an investor wishes to purchase units for 1,000 EUR (or CHF). With a maximum front-end load of 5%, he must pay a one-time fee of EUR 50 (or CHF) on purchase. Custody account costs may also be incurred. Please refer to the cost details presented in this document to determine the maximum front-end load of 5% informance is compared to a benchmark, such a comparison is provided for information purposes only and does not imply any obligation on the part of the fund manager to achieve the level of the benchmark or replicate its performance.

CATEGORY: BONDS AND CONVERTIBLES Data as per 30 April 2025

CH LI ADVERTISEMENT | Page 1 of 4

FUND DETAILS

WKN	A2JA9F
ISIN	LU1748855837
Valor number	40149586
Domicile	Luxembourg
SFDR Category	Article 8
Share class	HT
Fund currency	EUR
Launch date	5 February 2018
Financial year end	30 September
Income utilisation	Accumulating
Authorised for distribution	AT, BE, CH, DE, ES, FR, LI, LU, P
Fund type	UCITS / FCP
Fund assets	6.25 billion EUR
Redemption price	118.75 EUR
Minimum initial investment	none
Minimum subsequent investment	none
Costs ¹	
Ongoing charges	0.72 % p.a.
which includes a management fee of	0.57 % p.a.
Transaction costs	0.07 % p.a.
Performance fee	none
Redemption fee	0.00%
Exchange commission	0.00 % ne units to be purchased for
the benefit of the relevant Di	stributor)

Management company

Flossbach von Storch Invest S.A. 2, rue Jean Monnet 2180 Luxembourg, Luxembourg www.fvsinvest.lu

Depositary

BNP PARIBAS, Succursale de Luxembourg 60, avenue J.F. Kennedy, L-1855 Luxembourg, Luxembourg

¹ In addition to the management fee, the fund is charged further costs such as transfer agent fees, transaction costs, and various other charges. Further information about ongoing and one-off costs can be found in the key information document (PRIIP-KID), the sales prospectus, and the most recent annual report.

YTD: Most recent month-end performance since the beginning of the year YTQ: Performance since the beginning of the year to the end of the most recent quarter

TOP 10 GUARANTORS (IN %)

1.	United States of America	11.26 %
2.	Republic of Germany	7.90%
3.	New Zealand	4.90 %
4.	Johnson & Johnson	3.51%
5.	Kingdom of Spain	2.32 %
6.	Merck & Co. Inc.	2.09%
7.	Porsche Automobil Holding SE	2.05 %
8.	TotalEnergies SE	1.70%
9.	LEG Immobilien SE	1.68 %
10.	Booking Holdings Inc.	1.58%
Tota	I	38.99%

Source: Depositary and Flossbach von Storch, status: 30.04.25

The portfolio currently contains 291 securities.

.....

CREDIT RATING FOR BONDS (IN %)

AAA	21.72 %
AA	21.07 %
A	30.27 %
BBB	22.69%
BB	3.62 %
NR	0.62 %

Source: Depositary and Flossbach von Storch, status: 30.04.25

A simplified ratings scorecard is used when determining the rating. Trends (+/-) are not taken into account in this process. Convertibles are not considered.

.....

KEY FUND FIGURES

Average Yield to Maturity	3.93 %
Duration	7.55 years
Source: Depositary and Flossbach von Storch,	

status: 30.04.25

MONTHLY COMMENTARY

In April, US President Donald Trump once again caused enormous volatility on the global bond markets with the announcement of his comprehensive tariff strategy as part of his 'Liberation Day'. The accompanying global growth concerns and initial risk-off sentiment initially triggered a flight to safehaven assets, with German Bunds and US Treasuries with short and medium maturities benefiting in particular. However, US bonds subsequently experienced a noticeable counter-movement. Concerns about tariff-induced inflationary impulses in the USA and a possible decline in demand for US Treasuries from Chinese investors (in the wake of an escalating trade war) weighed on US bonds, particularly those with longer maturities. This development was further exacerbated by Trump's verbal pressure on US Federal Reserve Chair Jerome Powell to cut interest rates, accompanied by capital flight reflexes in the form of a weaker US dollar against the euro and other currencies. These sometimes violent market reactions prompted the US government to take countermeasures for the time being, leading to a recovery. Corporate bond risk premiums (spreads) were also unable to escape the market turmoil and, after a temporary significant widening, ended the month at noticeably higher levels. We took advantage of the volatility and uncertainty to increase our allocation to corporate bonds. After European capital market interest rates rose in the previous month, higher yield premiums now provided good entry opportunities, particularly for European corporate bonds. In return, we reduced our holdings of eurodenominated covered bonds, among other things, which performed well as yields fell. Nevertheless, the overall duration increased slightly above the expansion of the euro block. The new portfolio mix meant that the overall return remained stable at just under 4% despite falling reference interest rates (e.g. for German government securities).

TOP 10 SECTORS (IN %)*

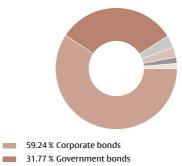
-			
1.	Consumer Discretionary	16.74%	
2.	Health Care	15.92 %	
3.	Financials	12.29%	
4.	Consumer Staples	11.89%	
5.	Real Estate	11.19%	
6.	Communication Services	8.04 %	
7.	Utilities	7.74%	
8.	Industrials	6.66%	
9.		4.66 %	
10.	Energy	4.14%	
Total		99.27 %	
Source: Depositary and Elossbach yop Storch			

Source: Depositary and Flossbach von Storch, status: 30.04.25

.....

* refer to corporate bonds

ASSET ALLOCATION (IN %)



3.30 % Cash

- 2.72 % Covered bonds
- 1.61 % Other (incl. derivatives)

1.37 % Convertible bonds Source: Depositary and Flossbach von Storch, status: 30.04.25

CH LI ADVERTISEMENT | Page 2 of 4

FUND MANAGEMENT



Frank Lipowski at Flossbach von Storch since 2009.

Team Fixed Income

Deputy and operational collaboration is conducted through our Fixed Income Team.

.....

AWARDS

Morningstar Rating™ overall*:

- $\star \star \star$
- * Morningstar Rating[™] overall: © (2025) Morningstar Inc. All rights reserved. The information contained herein: (1) is protected by copyright for Morningstar and / or its content providers; (2) may not be copied or distributed, and (3) is not guaranteed with regard to its accuracy, completeness, or timeliness. Neither Morningstar nor its content providers are liable for any damages or losses that may result from the use of this information. Ratings refer to the previous month.

For more information on Morningstar's ratings, please visit:

. http://www.morningstar.co.uk/uk/help/Methodol ogy.aspx

status: 31.03.25

CATEGORY: BONDS AND CONVERTIBLES Data as per 30 April 2025

OPPORTUNITIES

- + Participate in global bond market growth.
- + Income can be generated from regular interest payments.
- + Active interest rate, currency and risk management (e.g. from the use of derivatives).

RISKS

- Country, credit and issuer liquidity risk. Also potential exchange rate risks. If securities are illiquid (i.e. thinly traded), there is a risk that it may either not be possible to sell the assets at all or only by accepting a significant discount on the sale price. ESG criteria can restrict the selection of target investments in terms of category and number, sometimes considerably.
- Investing in bonds may entail price risks, especially in case of rising interest rates on the capital markets.
- Where used, derivatives can have a greater negative impact on the fund value than would be the case if the assets were acquired directly. This can affect the fund's risk profile and volatility (tendency for the price to fluctuate).

Please read the Prospectus and particularly the RISK WARNINGS section and the specific annex of the subfund to understand the risks and benefits of this product.

CATEGORY: BONDS AND CONVERTIBLES Data as per 30 April 2025

CH LI ADVERTISEMENT | Page 3 of 4

INVESTOR PROFILE

CONSERVATIVE:

The fund is appropriate for conservative investors. Due to the composition of the net sub-fund assets, there is a moderate degree of risk but also a moderate degree of profit potential. The risks may consist in particular of currency risk, credit risk and price risk, as well as market interest rate risks.

INVESTMENT HORIZON:

Medium-term: 3 to 5 years

.....

RISK INDICATOR

Lower risk					ł	igher riskا
` 1	2	3	4	5	6	7

The risk indicator assumes you keep the product for 3 years. The actual risk can vary significantly if you cash in at an early stage and you may get back less. The summary risk indicator is a guide to the level of risk of this product compared to other products. It shows how likely it is that the product will lose money because of movements in the markets or because we are not able to pay you. We have classified this product as 2 out of 7, which is a low risk class. This rates the potential losses from future performance at a low level, and poor market conditions are very unlikely to impact our capacity to pay you.

LEGAL NOTICE

One of the purposes of this document is to serve as advertising material.

This publication does not constitute an offer to sell, purchase or subscribe to securities or other assets. The information and estimates contained herein do not constitute investment, legal and/or tax advice or any other form of recommendation. In particular, this information is not a replacement for suitable investor and product-related advice and, if required, advice from legal and/or tax advisers. Detailed information about the fund(s) can be found in the sales prospectus as well as in the articles of association, management regulations or contract conditions, in conjunction with the latest respective audited annual report and semi-annual report, if the latter is published later than the most recent annual report. These documents form the sole binding basis for any purchase. The said documents and the Key Information Document (PRIIP-KID) are available free of charge in English and German (and, as required, further languages) from the respective management company or the custodian/depositary or from agents in those countries where the funds have been admitted for distribution. You can view the aforementioned documents at any time via https://www.fvsinvest.lu/. For the summary of investor rights with additional information regarding legal disputes, please refer to the website https://www.fvsinvest.lu/investor-rights. The management company make any country-specific adjustments to the distribution authorisation, including the revocation of distribution regarding its investment funds.

The information contained and opinions expressed in this publication reflect the views of Flossbach von Storch at the time of publication and are subject to change without prior notice. Forward-looking statements reflect the judgement and future expectations of Flossbach von Storch. Actual performance and results may, however, differ materially from such expectations. All information has been compiled with care. However, no guarantee is given as to the accuracy and completeness of information and no liability is accepted. The value of any investment can fall as well as rise and you may not get back the amount you invested. In connection with the brokerage of fund units/shares, Flossbach von Storch and/or its distribution partners may receive reimbursements from costs charged to the fund by the management company in accordance with the relevant sales prospectus. The tax treatment of the investment depends on the investor's personal circumstances and may be subject to change. For more information please consult your professional tax adviser.

The units/shares issued by this fund may only be offered for purchase or sold in jurisdictions in which such offer or sale is permitted. Accordingly, the units/shares of this fund must not be offered for purchase or sold neither within the USA nor to or for the account of US citizens or US persons domiciled in the USA. Additionally, the units/shares issued by this fund must not be offered for purchase or sold to "US-Persons" and/ or entities, which are owned by one or more "US-Persons" based on the definitions set out in the "Foreign Account Tax Compliance Act (FATCA)". This document and the information contained herein must not be distributed in the USA. The distribution and publication of this document as well as the offer or sale of the fund's units/shares may also be subject to restrictions in other jurisdictions.

The latest net asset value (NAV) of the fund can be obtained from the management company's website.

Past performance is not a reliable indicator of future performance.

The document issued in German is legally binding. This English translation is only for the purpose of convenience.

A comprehensive glossary of topics and terms (in German) can also be found at http://www.flossbachvonstorch.com/glossar/.

© 2025 Flossbach von Storch. All rights reserved.

CATEGORY: BONDS AND CONVERTIBLES Data as per 30 April 2025

CH LI ADVERTISEMENT | Page 4 of 4

CONTACTS FOR INVESTORS

Sales and information agent in Germany Flossbach von Storch SE Ottoplatz 1, 50679 Cologne Germany Phone: +49. 221. 33 88-290 E-Mail: info@fvs.com Web: www.flossbachvonstorch.de

Sales and information agent in Austria

Flossbach von Storch SE Zweigniederlassung Österreich (Austrian Branch) Schottenring 2-6, 1010 Vienna Austria Phone: +43. 1. 253 70 18-0 E-Mail: info@fvs.com Web: www.flossbachvonstorch.at

Paying agent in Austria

Erste Bank der oesterreichischen Sparkassen AG ("Erste Bank") Am Belvedere 1, 1100 Vienna Austria

Contact in Switzerland

Flossbach von Storch Invest S.A., Vertretung Zürich Fraumünsterstrasse 21, 8001 Zurich Switzerland Phone: +41. 44. 21 73-700 E-Mail: info.ch@fvsag.com Web: www.flossbachvonstorch.ch

.....

Representative in Switzerland

FIRST INDEPENDENT FUND SERVICES AG Feldeggstrasse 12, 8008 Zurich Switzerland Phone: +41. 44. 20 61-640 E-Mail: info@fifs.ch

Paying agent in Switzerland Banque Cantonale de Genève Quai de L'Île 17, 1204 Geneva Switzerland

Paying agent in Liechtenstein

VP Bank AG Aeulestrasse 6, 9490 Vaduz Liechtenstein