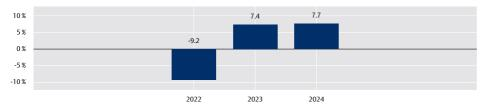
INVESTMENT STRATEGY

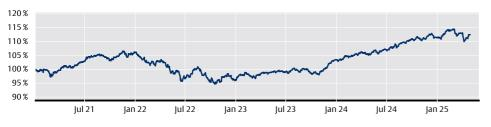
The Flossbach von Storch - Foundation Defensive Sub-Fund offers professional asset management to foundations and other responsible investors. The defensive multi-asset strategy is designed to generate attractive returns while preserving the substance of the assets over the medium term. The fund management invests globally in equities (maximum 35 per cent), bonds, convertible bonds, currencies, gold (indirectly) and investment funds according to the principle of risk diversification. Derivatives may be used to hedge or optimise returns. The investment strategy includes in-house valuation models, ESG integration, engagement, and voting. In addition, exclusion criteria are taken into account that are based on a broad consensus of values. For example, the fund management refrains from investing in companies that are associated with the production and distribution of controversial weapons, or that generate significant revenues from military weapons, thermal coal, tobacco, alcohol and gambling. Also excluded are companies that seriously violate the principles of the UN Global Compact initiative these include human rights, labour standards, environmental protection, and anti-corruption. When selecting government bonds, no issuers are considered that are classified as "not free" by Freedom House. The Sub-Fund is actively managed and not benchmarked against an index. The sub-fund is categorized as an Article 8 product within the meaning of the Disclosure Regulation (EU) 2019/2088 (SFDR). For detailed information on the objectives and investment policy, please refer to the most recent sales prospectus and the Key Information Document (PRIIP-KID).

ANNUAL PERFORMANCE IN EUR (IN %)



Share class

PERFORMANCE IN EUR SINCE 5 JANUARY 2021



ACCUMULATED AND ANNUALISED PERFORMANCE IN EUR (GROSS, IN %)

	1 month	2025 YTD*	2025 YTQ*	1 year	3 years	since inception 05.01.21
Accumulated	-0.3 %	+1.0%	+1.3 %	+6.6%	+10.6%	+12.5 %
Annualised				+6.6%	+3.4%	

Source: Depositary and Flossbach von Storch, status: 30.04.25

EXPLANATORY NOTES REGARDING PERFORMANCE

Past performance is no indication of current or future performance. The performance data do not take into account the commissions and costs incurred in the issue and redemption of units, which may reduce the performance. Exemplary model calculation assuming a front-end load of 5%: an investor wishes to purchase units for 1,000 EUR (or CHF). With a maximum front-end load of 5%, he must pay a one-time fee of EUR 50 (or CHF) on purchase. Custody account costs may also be incurred. Please refer to the cost details presented in this document to determine the maximum front-end load for the unit class of the subfund. Where performance is compared to a benchmark, such a comparison is provided for information purposes only and does not imply any obligation on the part of the fund manager to achieve the level of the benchmark or replicate its performance.

CATEGORY: MULTI ASSET Data as per 30 April 2025

CH LI ADVERTISEMENT | Page 1 of 4

FUND DETAILS

WKN	A2QFWY
ISIN	LU2243568628
Valor number	57894655
Domicile	Luxembourg
SFDR Category	Article 8
Share class	1
Fund currency	EUR
Launch date	5 January 2021
Financial year end	30 September
Income utilisation	Distribution
Authorised for distribution	AT, CH, DE, ES, IT, LI, LU
Fund type	UCITS / FCP
Fund assets	925.07 million EUR
Redemption price	104.13 EUR
Minimum initial investment	EUR 1,000,000.00
Minimum subsequent investment	none
Costs ²	
Ongoing charges	0.87 % p.a.
which includes a management fee of	0.72 % p.a.
Transaction costs	0.08 % p.a.
Performance fee	none
Redemption fee	0.00%
Exchange commission (based on the unit value of th	up to 3.00 % ne units to be purchased for
the benefit of the relevant Di	stributor)

Management company

Flossbach von Storch Invest S.A. 2, rue Jean Monnet 2180 Luxembourg, Luxembourg www.fvsinvest.lu

Depositary

BNP PARIBAS, Succursale de Luxembourg 60, avenue J.F. Kennedy, L-1855 Luxembourg, Luxembourg

² In addition to the management fee, the fund is charged further costs such as transfer agent fees, transaction costs, and various other charges. Further information about ongoing and one-off costs can be found in the key information document (PRIIP-KID), the sales prospectus, and the most recent annual report.

* YTD: Most recent month-end performance since the beginning of the year YTQ: Performance since the beginning of the year to the end of the most recent quarter

TOP 10 SECTORS FOR EQUITIES (IN %)

1.	Information Technology	22.00%
2.	Health Care	17.87 %
3.	Consumer Staples	16.73%
4.	Industrials	15.78%
5.	Financials	15.62 %
6.	Consumer Discretionary	6.12%
7.	Communication Services	3.93 %
8.	Materials	1.95 %
South	reas Dapagitany and Flagshach you Starch	

.....

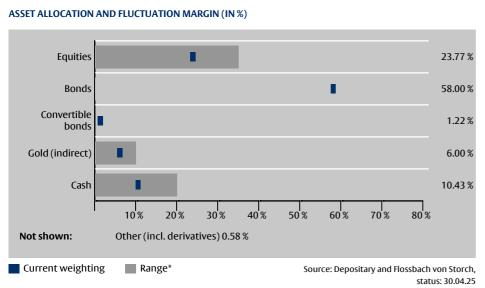
Source: Depositary and Flossbach von Storch, status: 30.04.25

CREDIT RATING FOR BONDS (IN %)

AAA	26.24%
AA	25.83 %
A	19.84 %
BBB	25.46 %
NR	2.63 %

Source: Depositary and Flossbach von Storch, status: 30.04.25

A simplified ratings scorecard is used when determining the rating. Trends (+/-) are not taken into account in this process. Convertibles are not considered.



* Fluctuation margins partly represent our in-house investment limits.

MONTHLY COMMENTARY

The month got off to a turbulent start with 'Liberation Day' and the tariffs on foreign goods announced by US President Donald Trump. After several days of sharp price losses, rising Treasury yields and a depreciation of the US dollar, the US president backtracked, at least in part, in the form of exemptions and concessions for certain trading partners and industries. These measures had the desired effect and calmed the markets. The yield on 10-year US Treasuries was virtually unchanged at 4.2% at the end of the month, while the US S&P 500 index, which had fallen by more than 10% at one point, ended April with only a slight loss of 0.7%. The US dollar, conversely, remained weak throughout the month, losing 4.5% against the euro. This weighed negatively on performance for investors in the eurozone. The MSCI World global equity index, in which US equities account for around 70%, recorded a loss of 4.1% (calculated in euros) in the month under review. Gold shone once again, gaining 5.3% (calculated in US dollars) and reaching a new all-time high of over USD 3,400 per troy ounce. From the perspective of a euro investor, however, not much of this remained. In this environment, the Fund price recorded a decline of -0.3 %. Losses on equities (in particular currency losses on US equities) were primarily responsible for the negative performance. Currency hedging transactions, which we concluded for some of the US dollar securities holdings, and gold (non-physical), conversely, made positive value contributions. In April, we completely divested our positions in Apple and Stryker. By contrast, we further increased our holdings in Novo Nordisk and IDEX after adding both companies to the portfolio in the previous month. At the end of the month, the equity allocation was lower at 23.8 %. Regarding bonds, we reduced our weighting in US Treasuries and further increased our holdings of European corporate and government bonds. At the end of the month, the bond allocation was 58.0 %, while the duration and current yield of the bond portfolio were 5.4 and 3.2%, respectively. The weighted average rating of the bond portfolio remained unchanged at AA.

.....

CATEGORY: MULTI ASSET Data as per 30 April 2025

CH LI ADVERTISEMENT | Page 2 of 4

FUND MANAGEMENT



Stephan Scheeren *Fund manager* at Flossbach von Storch since 2008.



Julian-Benedikt Hautz Fund manager at Flossbach von Storch since 2017.



Dr. Tobias Schafföner *Head of Multi-Asset* at Flossbach von Storch since 2012.

GENERAL SUSTAINABILITY APPROACH AT FLOSSBACH VON STORCH

Flossbach von Storch acts according to a comprehensive understanding of sustainability and integrates ESG (Environment, Social and Governance) factors firmly into its proprietary investment process. The in-house research department thoroughly examines the quality of each new investment idea on the basis of a fundamental company analysis. Only if a company generates returns in the long term and there are no serious ESG conflicts does an investment idea become a potential investment. In this context, particular importance is attached to long-term corporate governance (G) with integrity. It allows conclusions to be drawn about the observance of all ESG factors.

You can find more information on the topic of sustainability at:

www.fvsinvest.lu/investing-sustainably

SUB-FUND SPECIFIC EXCLUSION CRITERIA

- Outlawed weapons (revenue threshold > 0%)
- Weapons (revenue threshold > 10%)
- Tobacco production (revenue threshold > 5%)
- Alcohol production (revenue threshold > 5%)
- Gambling (revenue threshold > 5 %)
- Coal (revenue threshold > 30 %)
- Companies that have committed serious violations without a positive outlook for the UN Global Compact (human rights, labour standards, environmental protection and corruption).
- No investments are made in government bonds whose issuers are classified as "not free" by Freedom House.

OPPORTUNITIES

- + Flexible investment policy without benchmarking.
- + Risk is broadly diversified by investing in a range of asset classes (e.g. equities, bonds, convertible bonds, and precious metals [indirect]). Market potential can be exploited by investing across a wide range.
- + Investing in assets denominated in a foreign currency can have a positive impact on unit values as a result of exchange-rate movements.
- + Derivatives can be used to increase potential yields.
- + Precious metals [indirect] (e.g. in the form of gold) can be used to increase potential yields.

RISKS

- Market risks: the securities in which the Management Company invests the sub-fund assets present opportunities for gain but also the possibility of risk. The ESG criteria restrict the selection of target investments in terms of category and number, sometimes considerably. If a sub-fund invests directly or indirectly in securities and other assets, it is subject to many general trends and tendencies on the markets, which are sometimes attributable to irrational factors, particularly on the securities markets. Losses can occur when the market value of the assets decreases against the cost price. If a unit holder disposes of units in a sub-fund at a time when the quoted price of the sub-fund assets is less than at the time of investment, then the unit holder will not recover the full value of the investment. While each sub-fund constantly strives to achieve growth, growth cannot be guaranteed. The risk exposure of the investor is, however, limited to the sum invested. There is no obligation to make additional capital contributions beyond investors' investments.
- Currency risks: if a sub-fund holds assets which are denominated in foreign currencies, it shall be subject to currency risk. In the event of a devaluation of the foreign currency against the reference currency of the sub-fund, the value of the assets held in foreign currencies shall fall.
- Credit risks: the fund may invest part of its assets in bonds. The issuers of these bonds could become insolvent, causing the bonds to lose some or all of their value.
- Interest-change risks: investing in securities at a fixed rate of interest is connected with the possibility that the current interest rate at the time of issuance of a security could change. If the current interest rate increases as against the interest at the time of issue, fixed-rate securities will generally decrease in value. Conversely, if the current interest rate falls, fixed-rate securities will increase.
- Risks relating to the use of derivatives: the fund may enter into derivative transactions for the purposes listed in the key information document (PRIIP-KID) and the sales prospectus. This means increased opportunities, but also increased risk of losses. The use of derivatives to hedge against losses may also reduce the profit opportunities of the fund.
- Risks of precious metals and commodities: precious metals and commodities may be subject to greater price fluctuations. Trading prices may also fall.

Please read the Prospectus and particularly the RISK WARNINGS section and the specific annex of the subfund to understand the risks and benefits of this product.

CH LI ADVERTISEMENT | Page 3 of 4

INVESTOR PROFILE

CONSERVATIVE:

The fund is appropriate for conservative investors. Due to the composition of the net sub-fund assets, there is a moderate degree of risk but also a moderate degree of profit potential. The risks may consist in particular of currency risk, credit risk and price risk, as well as market interest rate risks.

INVESTMENT HORIZON:

Medium-term: 3 to 5 years

RISK INDICATOR

Lower risk					ŀ	ligher risk	
`				-			
1	2	3	4	5	6	7	

.....

The risk indicator assumes you keep the product for 3 years. The actual risk can vary significantly if you cash in at an early stage and you may get back less. The summary risk indicator is a guide to the level of risk of this product compared to other products. It shows how likely it is that the product will lose money because of movements in the markets or because we are not able to pay you. We have classified this product as 3 out of 7, which is a medium-low risk class. This rates the potential losses from future performance at a medium-low level, and poor market conditions are unlikely to impact our capacity to pay you.

.....

AWARDS

Morningstar Rating[™] overall*: ★★★★

* Morningstar Rating[™] overall: © (2025) Morningstar Inc. All rights reserved. The information contained herein: (1) is protected by copyright for Morningstar and / or its content providers; (2) may not be copied or distributed, and (3) is not guaranteed with regard to its accuracy, completeness, or timeliness. Neither Morningstar nor its content providers are liable for any damages or losses that may result from the use of this information. Ratings refer to the previous month.

For more information on Morningstar's ratings, please visit:

http://www.morningstar.co.uk/uk/help/Methodol ogy.aspx

The Morningstar Rating shown here is based on a so-called "Track Record Extension". This extension of the performance history implies that a back-calculation has taken place. The performance which is given dates back to before the launch of these sub-funds. The simulated performance corresponds to the methodology which is set out in the relevant Morningstar Extended Performance Methodology Paper. For more information please go to:

http://www.morningstar.co.uk/uk/glossary/126106/track-record-extension.aspx

status: 31.03.25

LEGAL NOTICE

One of the purposes of this document is to serve as advertising material.

This publication does not constitute an offer to sell, purchase or subscribe to securities or other assets. The information and estimates contained herein do not constitute investment, legal and/or tax advice or any other form of recommendation. In particular, this information is not a replacement for suitable investor and product-related advice and, if required, advice from legal and/or tax advisers. Detailed information about the fund(s) can be found in the sales prospectus as well as in the articles of association, management regulations or contract conditions, in conjunction with the latest respective audited annual report and semi-annual report, if the latter is published later than the most recent annual report. These documents form the sole binding basis for any purchase. The said documents and the Key Information Document (PRIIP-KID) are available free of charge in English and German (and, as required, further languages) from the respective management company or the custodian/depositary or from agents in those countries where the funds have been admitted for distribution. You can view the aforementioned documents at any time via https://www.fvsinvest.lu/. For the summary of investor rights with additional information regarding legal disputes, please refer to the website https://www.fvsinvest.lu/investor-rights. The management company make any country-specific adjustments to the distribution authorisation, including the revocation of distribution regarding its investment funds.

The information contained and opinions expressed in this publication reflect the views of Flossbach von Storch at the time of publication and are subject to change without prior notice. Forward-looking statements reflect the judgement and future expectations of Flossbach von Storch. Actual performance and results may, however, differ materially from such expectations. All information has been compiled with care. However, no guarantee is given as to the accuracy and completeness of information and no liability is accepted. The value of any investment can fall as well as rise and you may not get back the amount you invested. In connection with the brokerage of fund units/shares, Flossbach von Storch and/or its distribution partners may receive reimbursements from costs charged to the fund by the management company in accordance with the relevant sales prospectus. The tax treatment of the investment depends on the investor's personal circumstances and may be subject to change. For more information please consult your professional tax adviser.

The units/shares issued by this fund may only be offered for purchase or sold in jurisdictions in which such offer or sale is permitted. Accordingly, the units/shares of this fund must not be offered for purchase or sold neither within the USA nor to or for the account of US citizens or US persons domiciled in the USA. Additionally, the units/shares issued by this fund must not be offered for purchase or sold to "US-Persons" and/ or entities, which are owned by one or more "US-Persons" based on the definitions set out in the "Foreign Account Tax Compliance Act (FATCA)". This document and the information contained herein must not be distributed in the USA. The distribution and publication of this document as well as the offer or sale of the fund's units/shares may also be subject to restrictions in other jurisdictions.

The latest net asset value (NAV) of the fund can be obtained from the management company's website.

Past performance is not a reliable indicator of future performance.

The document issued in German is legally binding. This English translation is only for the purpose of convenience.

A comprehensive glossary of topics and terms (in German) can also be found at http://www.flossbachvonstorch.com/glossar/.

© 2025 Flossbach von Storch. All rights reserved.

CH LI ADVERTISEMENT | Page 4 of 4

CONTACTS FOR INVESTORS

Sales and information agent in Germany Flossbach von Storch SE Ottoplatz 1, 50679 Cologne Germany Phone: +49. 221. 33 88-290 E-Mail: info@fvs.com Web: www.flossbachvonstorch.de

Sales and information agent in Austria

Flossbach von Storch SE Zweigniederlassung Österreich (Austrian Branch) Schottenring 2-6, 1010 Vienna Austria Phone: +43. 1. 253 70 18-0 E-Mail: info@fvs.com Web: www.flossbachvonstorch.at

Paying agent in Austria

Erste Bank der oesterreichischen Sparkassen AG ("Erste Bank") Am Belvedere 1, 1100 Vienna Austria

Contact in Switzerland

Flossbach von Storch Invest S.A., Vertretung Zürich Fraumünsterstrasse 21, 8001 Zurich Switzerland Phone: +41. 44. 21 73-700 E-Mail: info.ch@fvsag.com Web: www.flossbachvonstorch.ch

.....

Representative in Switzerland

FIRST INDEPENDENT FUND SERVICES AG Feldeggstrasse 12, 8008 Zurich Switzerland Phone: +41. 44. 20 61-640 E-Mail: info@fifs.ch

Paying agent in Switzerland Banque Cantonale de Genève Quai de L'Île 17, 1204 Geneva Switzerland

Paying agent in Liechtenstein

VP Bank AG Aeulestrasse 6, 9490 Vaduz Liechtenstein