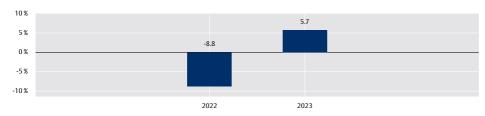
### INVESTMENT STRATEGY

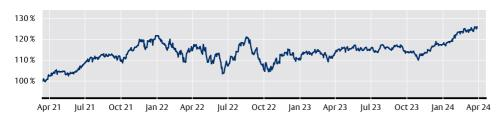
Flossbach von Storch - Dividend is a globally diversified equity fund with an active investment approach. The focus is on first-class companies with an attractive dividend profile. What is important here is not only the dividend yield, but above all dividend security and dividend growth potential. When selecting individual securities, the fund management relies on in-house valuation models as well as ESG questions, engagement, and voting. In addition, exclusion criteria defined within the framework of the Sub-Fund's investment policy are taken into account. At least 75 per cent of the Fund's assets are invested directly in equities. In addition, the Fund may invest in share certificates and share index certificates as well as bonds, time deposits and target funds. The Sub-Fund is actively managed using an index as a reference basis. The portfolio is composed by the fund manager exclusively in accordance with the criteria defined in the investment policy, reviewed regularly and adjusted if necessary. The sub-fund is classified as an Article 8 product within the meaning of the Disclosure Regulation (EU) 2019/2088 (SFDR). For detailed information on the objectives and investment policy, please refer to the most recent sales prospectus and the Key Information Document (PRIIP-KID).

## **ANNUAL PERFORMANCE IN EUR (IN %)**



Share class

## PERFORMANCE IN EUR SINCE 15 MARCH 2021



## ACCUMULATED AND ANNUALISED PERFORMANCE IN EUR (GROSS, IN %)

	1 month	2024 YTD	1 year	3 years	since inception 15.03.21
Accumulated	+1.99%	+7.43 %	+11.34%	+23.08%	+26.06%
Annualised			+11.34%	+7.16%	

Source: Depositary and SIX Financial Information, status: 31.03.24

# **EXPLANATORY NOTES REGARDING PERFORMANCE**

Past performance is no indication of current or future performance. The performance data do not take into account the commissions and costs incurred in the issue and redemption of units, which may reduce the performance. Exemplary model calculation assuming a front-end load of 5%: an investor wishes to purchase units for 1,000 EUR (or CHF). With a maximum front-end load of 5%, he must pay a one-time fee of EUR 50 (or CHF) on purchase. Custody account costs may also be incurred. Please refer to the cost details presented in this document to determine the maximum front-end load for the unit class of the subfund. Where performance is compared to a benchmark, such a comparison is provided for information purposes only and does not imply any obligation on the part of the fund manager to achieve the level of the benchmark or replicate its performance. benchmark or replicate its performance.

**CATEGORY: EQUITIES** Data as per 31 March 2024

## CH LI ADVERTISEMENT | Page 1 of 4

#### FUND DETAILS

WKN	A2QQ1B
ISIN	LU2312730000
Domicile	Luxembourg
SFDR Classification	Article 8
Share class	IT
Fund currency	EUR
Launch date	15 March 2021
Financial year end	30 September
Income utilisation	Accumulating
Authorised for distribution	AT, CH, DE, IT, LI, LU
Fund type	UCITS / FCP
Fund assets	900.81 million EUR
Redemption price	126.07 EUR
Minimum initial investment	EUR 1,000,000.00
Minimum subsequent investment	none
Costs <sup>2</sup>	
Ongoing charges	0.78 %
which includes a management fee of	0.68 % p.a.
Performance fee	none
Redemption fee	0.00%
	up to 3.00 % ne units to be purchased for
Subscription fee	up to 5.00 %

# Management company

Flossbach von Storch Invest S.A.

2. rue lean Monnet

2180 Luxembourg, Luxembourg

www.fvsinvest.lu

## Depositary

DZ PRIVATRANK S A

4, rue Thomas Edison, 1445 Strassen, Luxembourg

<sup>&</sup>lt;sup>2</sup> In addition to the management fee, the fund is charged further costs such as transfer agent fees, transaction costs, and various other charges. Further information about ongoing and one-off costs can be found in the key information document (PRIIP-KID), the sales prospectus, and the most recent annual report.

## **TOP 10 EQUITY POSITIONS (IN %)**

1.	MICROSOFT	3.33 %
2.	TAIWAN SEMICONDUCTOR ADR	3.09%
3.	VISA - CLASS A	2.92 %
4.	CONSTELLATION SOFTWARE	2.85 %
5.	DANAHER	2.37 %
6.	STRYKER	2.36%
7.	COLOPLAST	2.30%
8.	TENCENT HOLDINGS	2.29%
9.	THERMO FISHER SCIENTIFIC	2.26%
10.	MASTERCARD	2.21 %
Total		25.98%

Source: Depositary and Flossbach von Storch,

status: 31.03.24

At present 59 securities are included in the portfolio, of which 59 are equities.

## **CURRENCIES AFTER HEDGING IN EUR (IN %)**

USD	67.51 %
EUR	22.16%
DKK	3.37%
CAD	2.85 %
HKD	2.29%
GBP	0.92 %
CHF	0.90%

 $Source: Depositary \ and \ Flossbach \ von \ Storch,$ 

status: 31.03.24

# **MORE FUNDS DATA**

Cash	2.69 %

Source: Depositary and Flossbach von Storch, status: 31.03.24

# TOP 5 SECTORS (IN %)

1.	Information Technology	20.81%
2.	Financials	17.53 %
3.	Health Care	17.18%
4.	Consumer Staples	14.79%
5.	Industrials	8.59%

.....

Source: Depositary and Flossbach von Storch, status: 31.03.24

## MARKET CAP (IN %)

Small Cap (<2 Mrd€)	0.00%
Mid Cap (2-10 Mrd€)	3.21 %
Large Cap (10-50 Mrd€)	17.20%
Mega Cap (>50 Mrd€)	77.03 %
Cash	2.69 %
Other (incl. derivatives)	-0.12 %

Source: Depositary and Flossbach von Storch, status: 31.03.24

## **KEY FUND FIGURES**

Ø current dividend yield¹	1.9%
Ø current payout ratio from the freecashflow <sup>2</sup>	38%
Ø dividend growth last 5 years p.a.³	11 %
Ø years of continous dividend payout <sup>4</sup>	36 years

.....

Source: Depositary and Flossbach von Storch, status: 31.03.24

All figures refer to the entire Flossbach von Storch-Dividend portfolio. The key figures show the average of the individual securities which are found in the portfolio. The figures shown are before tax and other costs. Past performance is not a reliable indicator of future performance.

## MONTHLY COMMENTARY

The global equity markets recorded further gains in March. The MSCI World equity index rose by 3.4% compared to the previous month (in euros, including dividends), also in view of the still resilient economic data, particularly in the USA. Many market participants are focusing on monetary policy. The US Federal Reserve (Fed) and the European Central Bank (ECB) essentially remained true to their position at their meetings in March and continued to act in a data-dependent manner. Until now, the data situation has not been sufficient to justify an initial interest-rate cut. However, the ECB signalled a possible first cut in June. The Swiss National Bank reduced its key interest rate earlier than expected (by 25 basis points to 1.50%) – while the Bank of Japan ended its negative interest-rate policy, which had been in place since 2016. In the portfolio, the three biggest positive value drivers in March were TSMC, Fuchs Petrolub, and Tencent. The three largest negative value drivers were Reckitt Benckiser, Abbott Laboratories and Cognizant. We invested in Ametek. We reduced Abbott Laboratories and Reckitt Benckiser.

CATEGORY: EQUITIES
Data as per 31 March 2024

## CH LI ADVERTISEMENT | Page 2 of 4

#### **FUND MANAGEMENT**



**Ludwig Palm** *Fund manager*at Flossbach von
Storch since 2012.



Michael Illig
Deputy fund manager
at Flossbach von
Storch since 2016.



Michael Altintzoglou Deputy fund manager at Flossbach von Storch since 2014.

# AWARDS

# Morningstar Rating™ overall\*:



\* Morningstar Rating™ overall: © (2024)
Morningstar Inc. All rights reserved. The
information contained herein: (1) is protected by
copyright for Morningstar and / or its content
providers; (2) may not be copied or distributed,
and (3) is not guaranteed with regard to its
accuracy, completeness, or timeliness. Neither
Morningstar nor its content providers are liable
for any damages or losses that may result from
the use of this information. Ratings refer to the
previous month.

For more information on Morningstar's ratings, please visit:

http://www.morningstar.co.uk/uk/help/Methodology.aspx

The Morningstar Rating shown here is based on a so-called "Track Record Extension." This extension of the performance history implies that a back-calculation has taken place. The performance which is given dates back to before the launch of these sub-funds. The simulated performance corresponds to the methodology which is set out in the relevant Morningstar Extended Performance Methodology Paper. For more information please go to:

http://www.morningstar.co.uk/uk/glossary/126106/track-record-extension aspy

status: 29.02.24

# **GLOSSARY**

- <sup>1</sup> Current dividend yield of portfolio companies weighted by portfolio share.
- <sup>2</sup> Portion of dividend distribution from free cash flow weighted by portfolio share.
- <sup>3</sup> Rate of increase p.a. of the last announced dividend vs. the dividend five years ago, weighted by portfolio share.
- <sup>4</sup> Number of years since portfolio companies have paid dividends without interruption, weighted by portfolio share.



## **OPPORTUNITIES**

- + These funds aim to exploit growth opportunities on global equity markets.
- + Investing in assets denominated in a foreign currency can have a positive impact on unit values as a result of exchange rate movements.
- + Derivatives can be used to increase potential yields.
- + Potential to achieve above-average dividend income.

#### RISKS

- Equity markets and thus also unit values can experience severe fluctuations in response to market developments. The result can be a fall in the trading price. ESG criteria can restrict the selection of target investments in terms of category and number, sometimes considerably.
- Investing in assets denominated in a foreign currency can have a negative impact on unit values as a result of exchange rate movements.
- Where used, derivatives can have a greater negative impact on the fund value than would be the case if the assets were acquired directly. This can affect the fund's risk profile and volatility (tendency for the price to fluctuate).
- If dividends are reduced or not paid out at all, this can have a negative impact on investment returns.
- By hedging currency risks, the fund share value may be adversely affected.

Please read the Prospectus and particularly the RISK WARNINGS section and the specific annex of the subfund to understand the risks and benefits of this product.

CATEGORY: EQUITIES
Data as per 31 March 2024

CH LI ADVERTISEMENT | Page 3 of 4

### **INVESTOR PROFILE**

## **GROWTH-ORIENTED:**

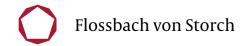
The fund is appropriate for growth-oriented investors. Due to the composition of the net subfund assets, there is a high degree of risk but also a high degree of profit potential. The risks may consist in particular of currency risk, credit risk and price risk, as well as market interest rate risks.

## **INVESTMENT HORIZON:**

Long-term: over 5 years

#### RISK INDICATOR

The risk indicator assumes you keep the product for 5 years. The actual risk can vary significantly if you cash in at an early stage and you may get back less. The summary risk indicator is a guide to the level of risk of this product compared to other products. It shows how likely it is that the product will lose money because of movements in the markets or because we are not able to pay you. We have classified this product as 4 out of 7, which is a medium risk class. This rates the potential losses from future performance at a medium level, and poor market conditions could impact our capacity to pay you.



## **LEGAL NOTICE**

One of the purposes of this document is to serve as advertising material.

This publication does not constitute an offer to sell, purchase or subscribe to securities or other assets. The information and estimates contained herein do not constitute investment, legal and/or tax advice or any other form of recommendation. In particular, this information is not a replacement for suitable investor and product-related advice and, if required, advice from legal and/or tax advisers. Detailed information about the fund(s) can be found in the sales prospectus as well as in the articles of association, management regulations or contract conditions, in conjunction with the latest respective audited annual report and semi-annual report, if the latter is published later than the most recent annual report. These documents form the sole binding basis for any purchase. The said documents and the Key Information Document (PRIIP-KID) are available free of charge in English and German (and, as required, further languages) from the respective management company or the custodian/depositary or from agents in those countries where the funds have been admitted for distribution. You can view the aforementioned documents at any time via https://www.fvsinvest.lu/. For the summary of investor rights with additional information regarding legal disputes, please refer to the website https://www.fvsinvest.lu/investor-rights. The management company may make any country-specific adjustments to the distribution authorisation, including the revocation of distribution regarding its investment funds.

The information contained and opinions expressed in this publication reflect the views of Flossbach von Storch at the time of publication and are subject to change without prior notice. Forward-looking statements reflect the judgement and future expectations of Flossbach von Storch. Actual performance and results may, however, differ materially from such expectations. All information has been compiled with care. However, no guarantee is given as to the accuracy and completeness of information and no liability is accepted. The value of any investment can fall as well as rise and you may not get back the amount you invested. In connection with the brokerage of fund units/shares, Flossbach von Storch and/or its distribution partners may receive reimbursements from costs charged to the fund by the management company in accordance with the relevant sales prospectus. The tax treatment of the investment depends on the investor's personal circumstances and may be subject to change. For more information please consult your professional tax adviser.

The units/shares issued by this fund may only be offered for purchase or sold in jurisdictions in which such offer or sale is permitted. Accordingly, the units/shares of this fund must not be offered for purchase or sold neither within the USA nor to or for the account of US citizens or US persons domiciled in the USA. Additionally, the units/shares issued by this fund must not be offered for purchase or sold to "US-Persons" and/ or entities, which are owned by one or more "US-Persons" based on the definitions set out in the "Foreign Account Tax Compliance Act (FATCA)". This document and the information contained herein must not be distributed in the USA. The distribution and publication of this document as well as the offer or sale of the fund's units/shares may also be subject to restrictions in other jurisdictions.

The latest net asset value (NAV) of the fund can be obtained from the management company's website.

# Past performance is not a reliable indicator of future performance.

The document issued in German is legally binding. This English translation is only for the purpose of convenience.

A comprehensive glossary of topics and terms (in German) can also be found at http://www.flossbachvonstorch.com/glossar/.

© 2024 Flossbach von Storch. All rights reserved.

CATEGORY: EQUITIES
Data as per 31 March 2024

CH LI ADVERTISEMENT | Page 4 of 4

### CONTACTS FOR INVESTORS

## Sales and information agent in Germany

Flossbach von Storch AG
Ottoplatz 1, 50679 Cologne

Germany Phone: +49.221.33.88-290

E-Mail: info@fvsag.com

Web: www.flossbachvonstorch.de

## Paving agent in Austria

Erste Bank der oesterreichischen Sparkassen AG

("Erste Bank")

Am Belvedere 1, 1100 Vienna

Austria

### Contact in Switzerland

Flossbach von Storch AG Fraumünsterstrasse 21, 8001 Zurich

Switzerland

Phone: +41 44 217 37 00 E-Mail: info.ch@fvsag.com Web: www.flossbachvonstorch.ch

## Representative in Switzerland

IPConcept (Schweiz) AG Münsterhof 12, 8001 Zurich Switzerland

Phone: +41 44 224 32 00

E-Mail: fondsvertretung.ch@ipconcept.com

Fax: +41 44 224 32 28

# Paying agent in Switzerland

DZ PRIVATBANK (Schweiz) AG Münsterhof 12, 8001 Zurich Switzerland

Paying agent in Liechtenstein

## .....

VP Bank AG

Aeulestrasse 6, 9490 Vaduz

Liechtenstein